

SAW Components

SAW IF filter

WLL

Series/type: B5251

Ordering code: B39311B5251H810

Date: May 03, 2012

Version: 2.0

EPCOS AG is a TDK Group Company.

[©] EPCOS AG 2015. Reproduction, publication and dissemination of this publication, enclosures hereto and the information contained therein without EPCOS' prior express consent is prohibited.



SAW Components B5251


SAW IF filter 307.2 MHz

Data Sheet



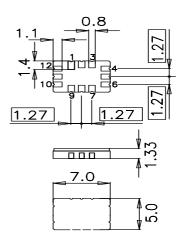
Application

- Low-loss IF filter for WLL
- Usable passband 41.0 MHz
- Single ended operation



Features

- Package size 7.0 x 5.0 x 1.33 mm³
- Package code QCC12E
- RoHS compatible
- Approx. weight 0.25 g
- Ceramic package for Surface Mount Technology (SMT)
- Ni, gold-plated terminals
- Electrostatic Sensitive Device (ESD)
- Filter surface passivated
- Moisture Sensitivity Level 1

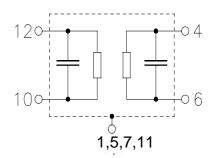


Pin configuration

■ 10, Input

12, Input ground
4, Output
6, Output ground
1,5,7,11 Case Ground

■ 2,3,8,9 To be grounded





SAW Components B5251

SAW IF filter 307.2 MHz

Data Sheet = MD

Characteristics

Operating temperature range: $T = -40^{\circ}C$ to 85 $^{\circ}C$

Terminating source impedance: $Z_S = 50 \Omega$ and matching network Terminating load impedance: $Z_L = 50 \Omega$ and matching network

		min.	typ. @ 25 °C	max.	
Nominal frequency	f _N	_	307.2	_	MHz
Minimum insertion attenuation (including matching network)	$lpha_{\sf min}$	_	11	12.5	dB
	$ m B_{1.2~dB}$ $ m B_{3~dB}$	41 43	46.2 48.0	_	MHz MHz
Error vector magnitude $f_{N\;,WCDMA}(\kappa)^{1)}\!\!\pm 1.92\;MHz$		_	2	3	%
Amplitude ripple (p-p) $f_{N}\pm 20.5~\text{MHz}$	Δα	_	0.7	1.2	dB
Phase ripple (p-p) $f_{N}\pm 20.5~\text{MHz}$	Δφ	_	6.2	10	deg
Absolute group delay $f_{N}\pm 20.5~\text{MHz}$	τ	_	0.55	1.0	μs
Group delay ripple (p-p) $f_{N}\pm 20.5~\text{MHz}$	Δτ	_	30	100	ns
Relative attenuation (relative to α _{min}) 100.00 MHz 210.00 MHz 210.00 MHz 275.00 MHz 339.00 MHz 400.00 MHz 400.00 MHz 600.00 MHz 600.00 MHz 1000.0 MHz	$lpha_{rel}$	45 40 38 45 45	53 50 42 52 68	_ _ _ _	dB dB dB dB
Temperature coefficient of frequency TC _f		_	-75	_	ppm/K

¹⁾ fN,WCDMA(k)=287.9MHz+k*5MHz; k=(0,1,2,3,4,5,6,7)

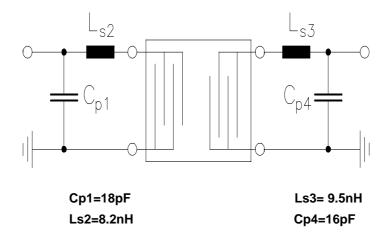


SAW Components B5251
SAW IF filter 307.2 MHz

Data Sheet



Matching network to 50 Ω Input / 50 Ω Output :



(matching element values depend on PCB layout)

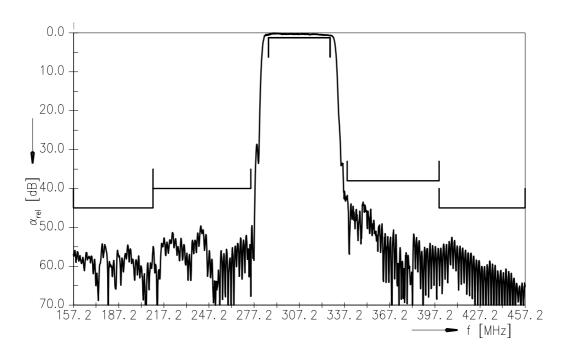
Maximum ratings

Operable temperature range T	-40/+85	°C
Storage temperature range T _{stq}	-40/+85	°C
DC voltage V _{DC}	0	V
Input power in $f_N \pm 20.5 \text{ MHz} P_{IN}$	10	dBm

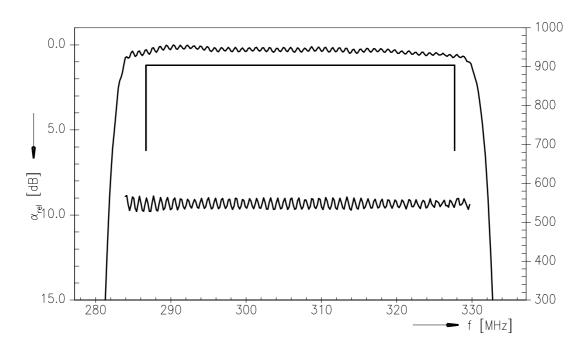




Transfer function (Wide band)



Transfer function (Passband)





SAW Components	B5251
SAW IF filter	307.2 MHz

Data Sheet



References

Туре	B5251
Ordering code	B39311B5251H810
Marking and package	C61157-A7-A103
Packaging	F61074-V8170-Z000
Date codes	L_1126
S-parameters	B5251_NB.s2p, B5251_WB.s2p see file header for port/in assignment table
Soldering profile	S_6001
RoHS compatible	defined as compatible with the following documents: "DIRECTIVE 2002/95/EC OF THE EUROPEAN PARLIAMENT AND OF THE COUNCIL of 27 January 2003 on the restriction of the use of certain hazardous substances in electrical and electronic equipment. 2005/618/EC from April 18th, 2005, amending Directive 2002/95/EC of the European Parliament and of the Council for the purposes of establishing the maximum concentration values for certain hazardous substances in electrical and electronic equipment."
Matching coils	See Inductor pdf-catalog http://www.tdk.co.jp/tefe02/coil.htm#aname1 and Data Library for circuit simulation http://www.tdk.co.jp/etvcl/index.htm

For further information please contact your local EPCOS sales office or visit our webpage at $\underline{www.epcos.com}$.

Published by EPCOS AG Systems, Acoustics, Waves Business Group P.O. Box 80 17 09, 81617 Munich, GERMANY

© EPCOS AG 2012. This brochure replaces the previous edition.

For questions on technology, prices and delivery please contact the Sales Offices of EPCOS AG or the international Representatives.

Due to technical requirements components may contain dangerous substances. For information on the type in question please also contact one of our Sales Offices.



SAW Components B5251
SAW IF filter 307.2 MHz

Data Sheet



The following applies to all products named in this publication:

- Some parts of this publication contain statements about the suitability of our products for certain areas of application. These statements are based on our knowledge of typical requirements that are often placed on our products in the areas of application concerned. We nevertheless expressly point out that such statements cannot be regarded as binding statements about the suitability of our products for a particular customer application. As a rule, EPCOS is either unfamiliar with individual customer applications or less familiar with them than the customers themselves. For these reasons, it is always ultimately incumbent on the customer to check and decide whether an EPCOS product with the properties described in the product specification is suitable for use in a particular customer application.
- We also point out that in individual cases, a malfunction of electronic components or failure before the end of their usual service life cannot be completely ruled out in the current state of the art, even if they are operated as specified. In customer applications requiring a very high level of operational safety and especially in customer applications in which the malfunction or failure of an electronic component could endanger human life or health (e.g. in accident prevention or life-saving systems), it must therefore be ensured by means of suitable design of the customer application or other action taken by the customer (e.g. installation of protective circuitry or redundancy) that no injury or damage is sustained by third parties in the event of malfunction or failure of an electronic component.
- 3. The warnings, cautions and product-specific notes must be observed.
- 4. In order to satisfy certain technical requirements, some of the products described in this publication may contain substances subject to restrictions in certain jurisdictions (e.g. because they are classed as hazardous). Useful information on this will be found in our Material Data Sheets on the Internet (www.epcos.com/material). Should you have any more detailed questions, please contact our sales offices.
- 5. We constantly strive to improve our products. Consequently, the products described in this publication may change from time to time. The same is true of the corresponding product specifications. Please check therefore to what extent product descriptions and specifications contained in this publication are still applicable before or when you place an order. We also reserve the right to discontinue production and delivery of products. Conse
 - quently, we cannot guarantee that all products named in this publication will always be available. The aforementioned does not apply in the case of individual agreements deviating from the foregoing for customer-specific products.
- Unless otherwise agreed in individual contracts, all orders are subject to the current version of the "General Terms of Delivery for Products and Services in the Electrical Industry" published by the German Electrical and Electronics Industry Association (ZVEI).
- 7. The trade names EPCOS, BAOKE, Alu-X, CeraDiode, CeraLink, CSMP, CSSP, CTVS, DeltaCap, DigiSiMic, DSSP, FilterCap, FormFit, MiniBlue, MiniCell, MKD, MKK, MLSC, MotorCap, PCC, PhaseCap, PhaseCube, PhaseMod, PhiCap, SIFERRIT, SIFI, SIKOREL, SilverCap, SIMDAD, SiMic, SIMID, SineFormer, SIOV, SIP5D, SIP5K, ThermoFuse, WindCap are trademarks registered or pending in Europe and in other countries. Further information will be found on the Internet at www.epcos.com/trademarks.